(1)(2)(3)(4)(5)(7)(7)

ForwardHealth Provider Portal HealthCheck

March 11, 2024





Table of Contents

1 Introduction	1
2 Navigate to the HealthCheck Page	1
3 HealthCheck Online Inquiry	5
4 Wisconsin Immunization Registry	7

1 Introduction

The purpose of Early and Periodic Screening, Diagnosis, and Treatment (EPSDT) is to ensure that children receive early detection and care, so that health problems are prevented or diagnosed and treated as early as possible. Federal law requires state Medicaid programs to provide EPSDT services for Medicaid members under 21 years of age.

HealthCheck is the term used for EPSDT in Wisconsin. The HealthCheck benefit provides periodic, comprehensive health screening exams (also known as "well child checks"), as well as interperiodic screens, outreach and case management, and additional medically necessary services (referred to as HealthCheck "Other Services") for members under 21 years of age.

HealthCheck "Other Services" allows coverage that goes beyond Wisconsin Medicaid limitations to provide services that are needed to address the individual medical circumstances of the member, but services covered under HealthCheck "Other Services" must be coverable under federal Centers for Medicare and Medicaid Services guidelines. These "other services" include a broad array of interventions, such as physician services, dental care, therapies, home health services, and medical equipment and supplies, which improve the member's condition, prevent regression, or maintain the member's status.

Through the HealthCheck function on their secure ForwardHealth Portal account, providers are able to:

- Search current member records for information about previous HealthCheck screens and processed HealthCheck screening claims.
- Click the link to the Wisconsin Immunization Registry (WIR) website to view immunization data.

For more information about HealthCheck, refer to the HealthCheck (EPSDT) service area of the ForwardHealth Online Handbook.

2 Navigate to the HealthCheck Page

1. Access the ForwardHealth Portal at https://www.forwardhealth.wi.gov/.

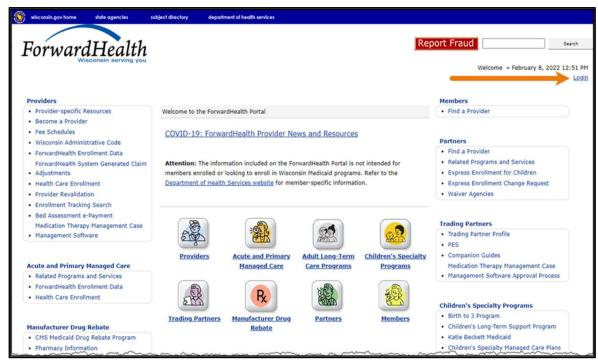


Figure 1 ForwardHealth Portal Page

2. Click **Login**. A Sign In box will be displayed.

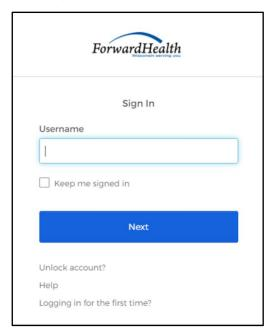


Figure 2 Sign In Box

- 3. Enter the user's username.
- 4. Click **Next**. A Verify with your password box will be displayed.



Figure 3 Verify With Your Password

- 5. Enter the user's password.
- 6. Click **Verify**. The Secure Provider page will be displayed.

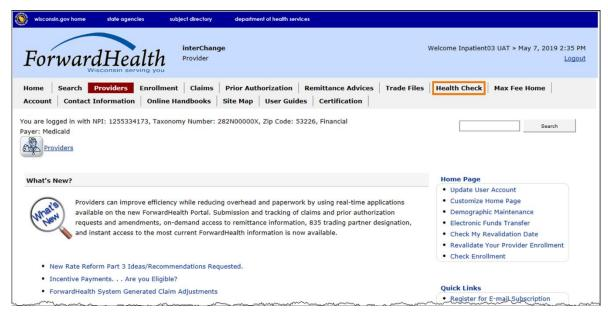


Figure 4 Secure Provider Page

7. Click **HealthCheck** on the main menu at the top of the page. The HealthCheck page will be displayed.

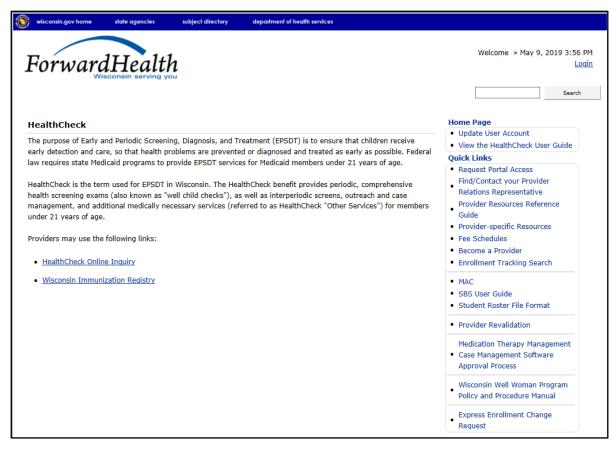


Figure 5 HealthCheck Page

From the HealthCheck page, users can access the HealthCheck Online Inquiry function and the WIR website:

- The HealthCheck Online Inquiry function is used to search current member records for information about previous HealthCheck screens and screening claims processed. Using this information, providers can obtain a more complete picture of the member's screening history and schedule screening appointments according to the periodicity schedule. For more information, refer to Section 3 HealthCheck Online Inquiry.
 - *Note:* Information for a member's HealthCheck screen that was not billed to Wisconsin Medicaid will not be displayed on the Portal.
- The Wisconsin Immunization Registry link directs users to the WIR website to view immunization data. Wisconsin Immunization Registry monitors all vaccination information for children, maintains recommended immunization schedules, records immunizations, tracks contraindications and reactions, and verifies immunization history. Authorized users have access to the WIR application. For more information, refer to Section 4 Wisconsin Immunization Registry.

3 HealthCheck Online Inquiry

1. On the HealthCheck page, click **HealthCheck Online Inquiry**. The HealthCheck Online Inquiry page will be displayed.

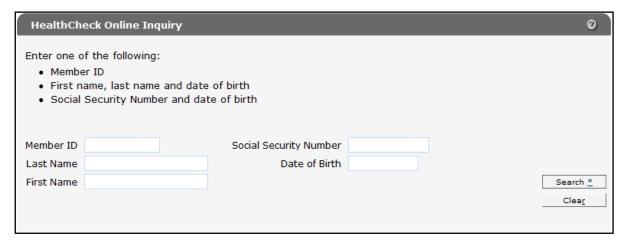


Figure 6 HealthCheck Online Inquiry Page

To conduct a HealthCheck Online Inquiry, enter any of the following information:

- The member's ID.
- The member's last name, first name, and date of birth.
- The member's Social Security number and date of birth.

2. Click Search. Member and claim information will be displayed at the bottom of the page.

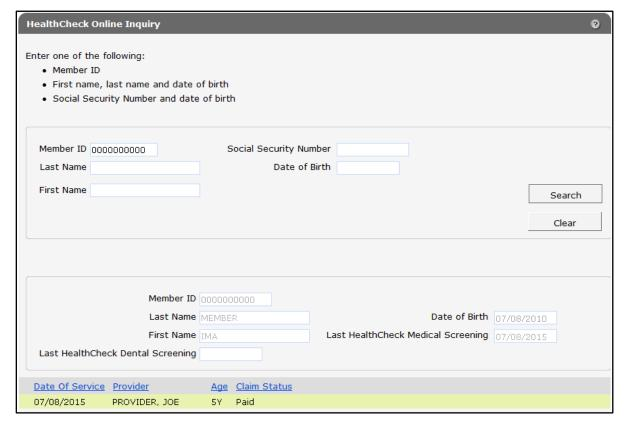


Figure 7 Member and Claim Information Search Results

The claim information at the bottom of the screen contains the following information:

- The date of the member's last HealthCheck medical and/or dental screening.
- The rendering provider's name.
- The member's age at the time of the screening.
- The claim status.

If the data entered is invalid or if there is no record available for the member, an error message such as the following will be displayed at the top of the page.



Figure 8 Example Error Message

4 Wisconsin Immunization Registry

1. On the HealthCheck page, click **Wisconsin Immunization Registry**. The Wisconsin Immunization Registry home page will open in a new browser window.



Figure 9 Wisconsin Immunization Registry Home Page

Note: To access the secure WIR site, users are required to have a username and password separate from their Portal username and password. To obtain a WIR username and password, users should contact the administrator at their organization.